

Reading and Phonics

Wednesday 20th September 6.30 p.m

Benefits of reading

Early reading ignites creativity, sparks curiosity and stimulates imagination

Reading helps to grow self-confidence and independence

Reading expands children's vocabulary and knowledge

Reading can give children comfort, reassurance, confidence, security, relaxation, happiness and fun.

What Ofsted says about reading

'During all inspections of infant, junior, primary and lower-middle schools, inspectors must focus on how well pupils are taught to read as a main inspection activity.'

Inspectors want to see that reading is a top priority across the school for all children 'regardless of their background, needs or abilities.'

In the EYFS there are four primary concerns that Ofsted expects to see addressed.

- Fostering a love of reading
- Having a secure, systematic, synthetic phonics programme.
- Creating opportunities for children to read books that match the phonics stage taught.
- **E**ffective use of assessment.

How to read with your child - handling

- Practise handling books
- Share the front cover with your child. What do they think it could be about? Who is the author? Can they recognise any sounds / words? Can they make any predictions?
- Share the back of the book, the 'blurb'. What does it tell them about the book?
- Let them hold the book and turn the pages. Guide them through the pages one at a time.

How to read with your child - pictures

Prompting your child to 'read' the pictures of a book gives them a great start.

- Encourage your child to talk about the pictures. Are there any characters in the pictures? Can they describe what they see? Can they predict what is happening on that page?
- Ask them if they recognise feelings on characters faces through the story.
- Challenge them to identify things in the pictures that might prompt new vocabulary
- At the end of the book can they retell the story in their own words?
- Ask them if they liked the book and if they did, what was their favourite part?


How to read with your child – sounds, segmenting and blending.

Phonics readers.


High quality texts


Phonics readers

Ask children to read these sounds before reading the book.

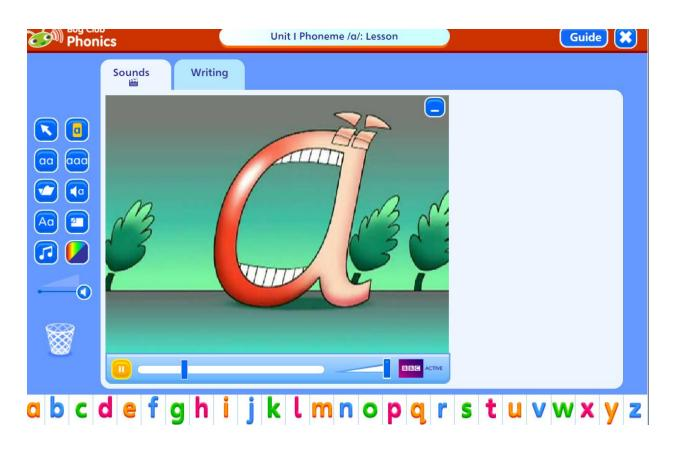


Ask children to attempt segmenting and blending these words.





Phonics: Bug club



Bug Club

In systematic phonics the graphemes and corresponding phonemes are taught just before the introduction of words that contain these letters.

To read these words, children are taught to pronounce the individual phonemes (sounds) associated with the graphemes (letters) they see, and then to blend them together to form a word.

Phonics sessions

Daily carpet sessions

Homeroom

Letter formation

The teaching sequence

- Introduce
- Revisit and review
- Teach
- Practise
- Apply
- Assess learning

Letter pronunciation

An important part of teaching phonics is the correct pronunciation of each letter.


I will send out a video link showing the correct pronunciation of phonemes on Homeroom.

Blending

The process is as follows:

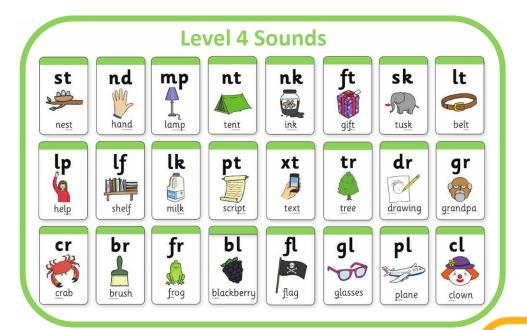
- See the word e.g. 'cat'.
- Break it down into its individual letters (graphemes)
- Pronounce the corresponding sounds (phonemes) for each letter in turn: /c/ /a/ /t/
- Blend the separate phonemes together.

Phase 2 and 3 Phonics - Reception






Phase 4 and 5 - Year 1 Phonics



Phase 4
Consonant Clusters

Phase 5
Alternative sounds/spellings

Bug Club units 13-27 include the Phase 5 and Phase 6 sounds.

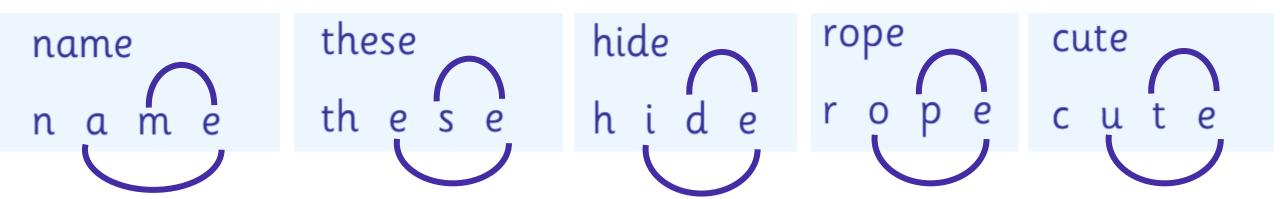


Phase 5 Phonics

We look at the alternative spellings for the sounds they have already learnt. We learn the sounds as 'families' such as vowel sounds.

The alternative sounds help both reading and spelling. They can be tricky to learn and remember so support at home is important. We still use BugClub and send home phonics readers every week.

Phase 5 Split Diagraphs



Phase 6 and SPaG - Year 1 Phonics



SPaG – Spelling, Punctuation and Grammar

Suffixes

- -ing
- -ed
- Silent e with –ing and –ed
- -s plurals
- -es plurals

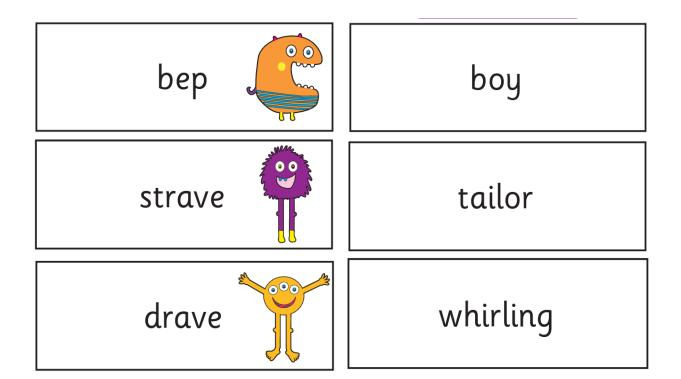
Prefixes:

- Re-
- Un-

Phonics Screening Test

In June all Year 1 children will participate in the screening test to confirm that all children have learned phonic decoding to an age-appropriate standard.

Children read 40 words; 20 'alien' words and 20 real words.



Screening check: answer sheet

First name	
Last name	

Screening check responses; Please tick the appropriate box for each word. The use of the comment box is optional.

Section 1						
Word	Correct	Incorrect	Comment			
fod						
bep						
zat						
ult						
heng						
shob						
farn						
chesh						
trun						
glork						
remp						
deebs						
chip						
hill						
Jars						
shack						
twin						
crack						
tuft						

Section 2						
Word	Correct	Incorrect	Comment			
Jer						
drave						
teap						
phibe						
slimp						
craint						
splet						
strave						
boy						
scoop						
foam						
white						
swept						
dreams						
scrap						
strike						
elbow						
tailor						
sequins						
whirling						

Total correct

How to help your child at home

Play rhyme and sound games

Lots of ideas found on Oxford Owl website - https://home.oxfordowl.co.uk/reading/reading-age-4-5-reception/

Listen to your child read every day

Although your child might seem unenthusiastic, or you're sure you've read that book one hundred times before, try to find time to hear them read every day.

Read to your child every day

Learning to read can be hard work for many children, so it's important to keep apart some special time for enjoying books without the stress of reading.